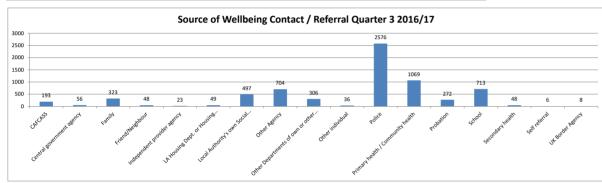
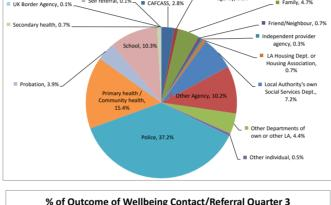
## Summary of Wellbeing Contact / Referrals Quarter 3 2016/17

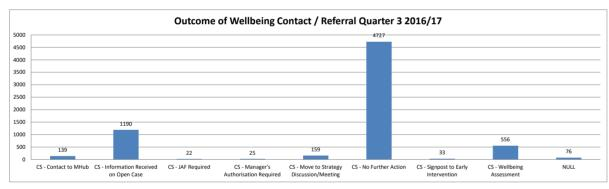
	CS -	CS - Information Received on	CS - JAF	CS - Manager's Authorisation	CS - Move to Strategy Discussion/Me	CS - No	CS - Signpost to Early	CS - Wellbeing		Grand	
Source / Outcome				Required	eting	Action	Intervention	Assessment	NULL	Total	Total %
CAFCASS		10		6	Ů	172			5	193	2.8%
Central government agency				1	1	33		21		56	0.8%
Family	3	7		1	1	274	4	32	1	323	4.7%
Friend/Neighbour		1			2	36	2		7	48	0.7%
Independent provider agency		16			1	5		1		23	0.3%
LA Housing Dept. or Housing Association		5		1		36		7		49	0.7%
Local Authority's own Social Services Dept.	14	31	1		44	346	1	52	8	497	7.2%
Other Agency	2	111		2	2	487	1	91	8	704	10.2%
Other Departments of own or other LA	6	24			13	211	2	46	4	306	4.4%
Other individual	3	11		2		17		3		36	0.5%
Police	55	709	1	3	27	1659	5	83	34	2576	37.2%
Primary health / Community health	21	122	17	8	29	749	12	107	4	1069	15.4%
Probation		22			1	219		29	1	272	3.9%
School	35	94		1	38	455	6	80	4	713	10.3%
Secondary health		26	3			17		2		48	0.7%
Self referral		1				4		1		6	0.1%
UK Border Agency						7		1		8	0.1%
Grand Total	139	1190	22	25	159	4727	33	556	76	6927	
Total %	2.0%	17.2%	0.3%	0.4%	2.3%	68.2%	0.5%	8.0%	1.1%		

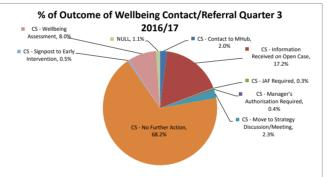


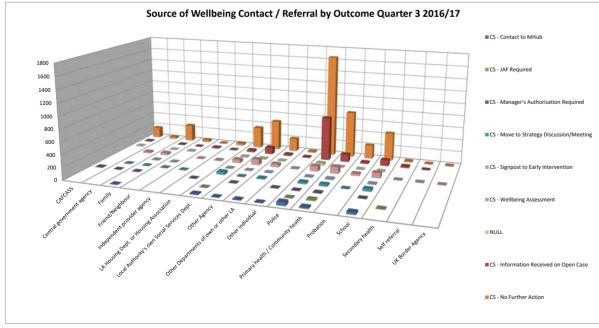


% of Source of Wellbeing Contact/Referral Quarter 3
2016/17 

"Central government approach 9 8%







## Summary of Wellbeing Assessments Quarter 3 2016/17

Source / Outcome		authorisation	Needs can be met by the	met through preventative	,	child from abuse, harm	Information; advice or	There are no care and support needs to be met	Grand Total	Total %
Central government agency			2	3					5	1.4%
Family	2		4	11	3		3	2	25	7.1%
LA Housing Dept. or Housing Association		1	1	4			1		7	2.0%
Local Authority's own Social Services Dept.	4		10	4	4	5		1	28	8.0%
Other Agency	3		11	24	16	2		5	61	17.4%
Other Departments of own or other LA	1	2	6	7	8	13		4	41	11.7%
Other individual					1				1	0.3%
Police	6	1	10	13	5	11		6	52	14.9%
Primary health / Community health	7		11	24	15	4		5	66	18.9%
Probation	3		10	8	1			2	24	6.9%
School			13	8	5	2	1	11	40	11.4%
Grand Total	26	4	78	106	58	37	5	36	350	
Total %	7.4%	1.1%	22.3%	30.3%	16.6%	10.6%	1.4%	10.3%		_

